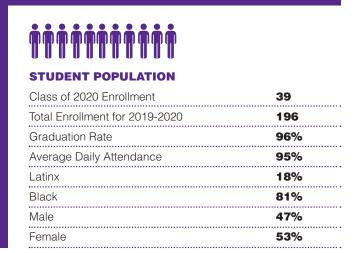


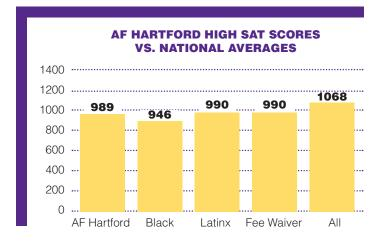
ACHIEVEMENT FIRST HARTFORD HIGH SCHOOL

305 Greenfield St., Hartford, CT 06112 • P 860.695.6685 F 860.722.8138 • achievementfirst.org • CEEB CODE: 070297 • Established in 2012

NETWORK OVERVIEW

Achievement First is a network of 37 high-performing, public charter schools serving more than 14,000 students in New York, Connecticut, and Rhode Island. The mission of Achievement First is to deliver on the promise of equal educational opportunity for all children, regardless of race, economic status, or zip code. Achievement First operates two high schools—including AF Hartford High—in Connecticut.





AF HARTFORD HIGH IS RANKED THE

#3 HIGH SCHOOL IN CONNECTICUT

BY U.S. NEWS & WORLD REPORT.

SCHOOL OVERVIEW

The mission of Achievement First Hartford High School, a college-preparatory public charter school in Hartford, Connecticut, is to provide students from historically-underserved communities with a top-quality education to prepare them for the rigor of college work and help them flourish on college campuses. AF Hartford High's approach includes a rigorous, college-preparatory course of study, tutoring, intensive college counseling, and robust athletic and elective programs.

- AF Hartford High serves predominantly Black and Latinx students from Hartford. Our communities face a pronounced racial achievement gap, a factor that contributes to Connecticut's troubling status as the state with the largest achievement gap in the nation. Approximately 85% of AF Hartford High students will be the first in their families to attend a four-year college or university.
- Because of their longer academic day and year, students at AF Hartford High receive nearly 400 hours of additional classroom time compared to their peers in traditional Hartford district schools.
- AF Hartford High's rigorous curriculum emphasizes core academic subjects: literature, composition, history, math, and science. Students are required to take four full years of coursework in each of these subjects.

100% OF THE CLASS OF 2019 IS ENROLLED IN AP CLASSES



Benjamin Cruse, Principal, BenjaminCruse@achievementfirst.org

Gabriella Blake, Dean of College Services, GabriellaBlake@achievementfirst.org

Kaara Koplowitz, College Counselor, KaaraKoplowitz@achievementfirst.org

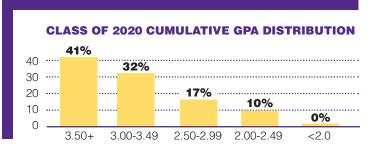
THE CLASS OF 2020 IS AF HARTFORD HIGH'S FIFTH GRADUATING CLASS

GRADING POLICY & PHILOSOPHY

- AF Hartford High uses a 100-point grading scale, with 70 as the minimum grade to pass a course and 50 as the lowest published grade. Weighted Grade Point Average (GPA) is calculated as the arithmetic average (total quality points divided by credits) of all weighted courses taken.
- The faculty strives to protect against grade inflation; consequently, "A"s and "B"s are hard-earned. While AF Hartford High students may have overall lower GPAs than their peers in traditional district schools, this is not a reflection of their academic tenacity or ultimate mastery. Rather, it is a reflection of the high expectations to which students are held.

JUNIOR YEAR GRADE DISTRIBUTION							
	90-100	80-89	70-79	Below 70			
Seminar*	43%	35%	20%	3%			
History	19%	43%	36%	2%			
Literature	17%	44%	37%	2%			
Science	10%	45%	40%	5%			
Mathematics	34%	49%	17%	0%			

	GRADING SCALE	
Course Grade	Standard Course Weighting	AP/ College Course Weighting
A+ (97-100)	4.33	5.33
A (93-96)	4.0	5.0
A- (90-92)	3.66	4.66
B+ (87-89)	3.33	4.33
B (83-86)	3.0	4.0
B- (80-82)	2.66	3.66
C+ (77-79)	2.33	3.33
C (73-76)	2.0	3.0
C- (70-72)	1.66	2.66
F (0-69)	0	0



^{*}As a result of our evolving course of study, Composition and Seminar have been used interchangeably on transcripts.

COURSE OF STUDY								
SUBJECT	FRESHMEN	SOPHOMORES	JUNIORS	SENIORS				
Literature	Literature I	World Literature	AP English Literature & Composition	AP English Language or English Literature				
Seminar	Composition I	Pre-AP Seminar	AP Seminar	AP Research				
Math	Algebra I or Foundations of Algebra	Geometry	Algebra II w/Pre-Calculus or Algebra II	AP Calculus or AP Statistics or Intro to College Mathematics				
Science	Physics	Chemistry	Biology	AP Biology or Biology II				
Social Studies	Pre-AP World History	AP World History or World History II	AP U.S. History or U.S. History	AP U.S. Government and Politics or Government				
World Language	n/a	n/a	Latin I	Latin II				
Electives	Foundations of Leadership I, Theater	Foundations of Leadership II, Physical Education	Foundations of Leadership III and SAT Prep	Foundations of Leadership IV (includes College Transitions)				

HIGH SCHOOL GRADUATION REQUIREMENTS: CONNECTICUT VS. AF HARTFORD HIGH SCHOOL											
	World					Total	Comm	Summer			
Subject	English	Math	History	Science	Language	PE	Arts	Electives			
State of CT Requirements	4	3	3	2	0	1	0	7	20	0 hours	0
AF Hartford High HS Requiremen	ts 8	4	4	4	2	1	2	2	27	40 hours	3

89% OF THE AF HARTFORD HIGH CLASS OF 2018 AND
91% OF THE AF HARTFORD HIGH CLASS OF 2019 ARE ENROLLED IN TWO AND FOUR YEAR COLLEGES

COLLEGE MATRICULATION & PERSISTENCE

Achievement First seeks to disrupt the "norm," in a country where enduring inequities mean just 9% of students from low-income families earn a college degree by age 24. Our graduates' projected college completion rate is 55%—six times the national average—and we're working hard to ensure that rate grows until it equals, then surpasses, the graduation rate for our country's most affluent students.

AF Hartford High supports graduates beyond high school by:

- Matching all students with a college success counselor who provides individualized outreach and support.
- Building cohorts of AF graduates at schools with high expected college completion rates for students of color.

85% OF AF HARTFORD HIGH STUDENTS WILL BE THE FIRST IN THEIR FAMILIES TO ATTEND COLLEGE.

BEYOND ACADEMICS

All students take elective courses that are embedded in the school day. In addition, 75% of AF Hartford High students participate in at least one extracurricular activity.

During their high school careers, members of the Class of 2020 will participate in at least three summer enrichment programs, allowing them to augment their rigorous academic experience with exploratory learning experiences beyond the classroom. 35% of students participated in a pre-college summer program and 63% of students participated in a summer internship.

AF STUDENTS ARE ACCEPTED TO AN AVERAGE OF **5 COLLEGES** EACH.



SELECTED ACHIEVEMENT FIRST COLLEGE ACCEPTANCES

Albertus Magnus College Allegheny College Amherst College Babson College Barnard College Bates College* Bennett College* Bentley University Bethune-Cookman University Boston College* Boston University Bowdoin College Brandeis University Brown University* Bryn Mawr College **Bucknell University** University of California, Los Angeles Carleton College Carnegie Mellon University Central Connecticut State University* University of Chicago Clark Atlanta University Columbia University Connecticut College University of Connecticut* Cornell University Dartmouth College Delaware State University Denison University Dickinson College **Duke University** Eastern Connecticut State University* **Emory University** Fairfield University Ferris State University University of Florida Franklin & Marshall College* Gateway Community College Georgetown University Hamilton College (NY) Hampton University University of Hartford Harvard University Haverford College College of the Holy Cross* Housatonic Community College Howard University Ithaca College Johns Hopkins University Johnson C. Smith University Juniata College Kenyon College Lafayette College* Lehigh University Marist College Massachusetts Institute of

University of Michigan Middlebury College Morehouse College Morgan State University Mount Holyoke College Muhlenberg College New England College University of New Haven North Carolina A&T State University Northeastern University Northwestern University University of Pennsylvania* University of Pittsburgh Pitzer College Pomona College Princeton University* Providence College* Purchase College State University of New York Purdue University Queens College of the CUNY Quinnipiac University Regis College Rensselaer Polytechnic Institute University of Richmond Rice University Rochester Institute of Technology University of Rochester* Sacred Heart University Skidmore College Smith College* Southern Connecticut State University* Spelman College Springfield College Stanford University Stonehill College Susquehanna University* Swarthmore College Syracuse University Temple University Trinity College Tufts University Tuskegee University Union College* Ursinus College Vassar College* University of Vermont Villanova University Wellesley College Wesleyan University* Western Connecticut State University' Western New England University Wheaton College (MA) Williams College

Worcester Polytechnic Institute Yale University*

Schools marked with an asterisk denote institutions from which Achievement First alumni have graduated.

Technology